

DAILY SPICES REPORT

18 Apr 2024

- JEERA
- DHANIYA
- TURMERIC



Kedia Stocks & Commodities Research Pvt. Ltd.





NCDEX Future Market Update

| Commodity | Expiry | Open | High | Low | Close | % Change |
|-----------|-----------|-----------|-----------|-----------|-----------|----------|
| TURMERIC | 20-Jun-24 | 16,400.00 | 17,308.00 | 16,400.00 | 17,308.00 | 5.99 |
| TURMERIC | 20-Aug-24 | 17,628.00 | 17,968.00 | 17,628.00 | 17,810.00 | 5.06 |
| JEERA | 20-May-24 | 21,780.00 | 21,990.00 | 21,320.00 | 21,900.00 | 1.08 |
| JEERA | 20-Jun-24 | 21,590.00 | 21,590.00 | 21,025.00 | 21,400.00 | -0.67 |
| DHANIYA | 20-May-24 | 7,436.00 | 7,558.00 | 7,436.00 | 7,540.00 | 1.51 |
| DHANIYA | 20-Jun-24 | 7,600.00 | 7,638.00 | 7,600.00 | 7,618.00 | 0.79 |

Spot Market Update

| Commodity | Place | Price | % Chg |
|----------------------------|-----------|-----------|-------|
| Jeera | उंझा | 23,032.80 | 0.78 |
| Jeera | जोधपुर | 24,000.00 | 0 |
| Dhaniya | गोंडल | 7,624.50 | 0.23 |
| Dhaniya | कोटा | 7,692.40 | -0.25 |
| Turmeric (Unpolished) | निजामाबाद | 15,486.20 | 2.39 |
| Turmeric (Farmer Polished) | निजामाबाद | 16,323.05 | 2.02 |

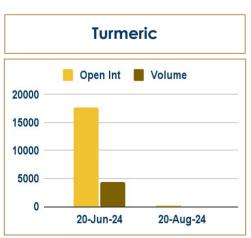
Currency Market Update

| Currency | Country | Rates |
|----------|------------|--------|
| USDINR | India | 83.52 |
| USDCNY | China | 7.23 |
| USDBDT | Bangladesh | 109.44 |
| USDHKD | Hongkong | 7.83 |
| USDMYR | Malaysia | 4.78 |
| USDAED | UAE | 3.67 |
| EURUSD | Europe | 1.07 |

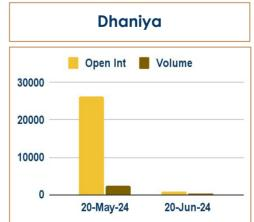
Open Interest Snapshot

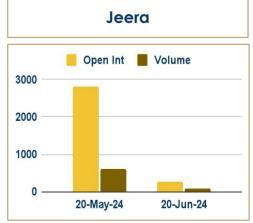
| Commodity | Expiry | % Change | % Oi Change | Oi Status |
|-----------|-----------|----------|-------------|----------------|
| TURMERIC | 20-Jun-24 | 5.99 | 3.11 | Fresh Buying |
| TURMERIC | 20-Aug-24 | 5.06 | 0.00 | Short Covering |
| JEERA | 20-May-24 | 1.08 | 1.62 | Fresh Buying |
| JEERA | 20-Jun-24 | -0.67 | 13.33 | Fresh Selling |
| DHANIYA | 20-May-24 | 1.51 | 0.67 | Fresh Buying |
| DHANIYA | 20-Jun-24 | 0.79 | 34.31 | Fresh Buying |

OI & Volume Chart









Page No. 2











Technical Snapshot



BUY JEERA MAY @ 21600 SL 21200 TGT 22100-22400. NCDEX

Spread JEERA JUN-MAY -500.00

Observations

Jeera trading range for the day is 21070-22410.

Jeera gains as global buyers preferred Indian jeera with tightening global supplies.

There will be a huge increase in cumin exports, which will reach about 14-15 thousand tonnes in February 2024.

New arrivals have started in Gujarat since last 20-25 days and new arrivals have started in Rajasthan also since last 15 days.

In Unjha, a major spot market, the price ended at 23032.8 Rupees gained by 0.78 percent.

Trading Levels

| Commodity | Expiry | Close | R2 | R1 | PP | \$1 | S2 |
|-----------|-----------|-----------|----------|----------|----------|----------|-----------|
| JEERA | 20-May-24 | 21,900.00 | 22410.00 | 22160.00 | 21740.00 | 21490.00 | 21070.00 |
| JEERA | 20-Jun-24 | 21,400.00 | 21910.00 | 21660.00 | 21340.00 | 21090.00 | 20770.00 |

Disclaimer: http://bit.ly/2ziDavw

Page No. 3











Technical Snapshot



BUY DHANIYA MAY @ 7500 SL 7400 TGT 7600-7700. NCDEX

Spread

DHANIYA JUN-MAY

78.00

Observations

Dhaniya trading range for the day is 7390-7634.

Dhaniya gains on short covering after prices dropped due to good arrivals

Daily arrival of 40000 bags witnessed in Ramganj mandi and around 20000 to 30000 bags coming in Kota.

Traders are reporting decline in yield highlighting the challenges faced in coriander cultivation

In Nov 2023 around 7,320.13 tonnes of dhaniya was imported as against 4,511.95 tonnes in Oct 2023 showing a rise of 62.23%.

Trading Levels

| Commodity | Expiry | Close | R2 | R1 | PP | \$1 | \$2 |
|-----------|-----------|----------|---------|---------|---------|---------|---------|
| DHANIYA | 20-May-24 | 7,540.00 | 7634.00 | 7588.00 | 7512.00 | 7466.00 | 7390.00 |
| DHANIYA | 20-Jun-24 | 7,618.00 | 7656.00 | 7636.00 | 7618.00 | 7598.00 | 7580.00 |

Disclaimer: http://bit.ly/2ziDavw

Page No. 4









Technical Snapshot



BUY TURMERIC JUN @ 17100 SL 16800 TGT 17600-18000. NCDEX

Spread

URMERIC AUG-JUN

502.00

Observations

Turmeric trading range for the day is 16098-17914.

Turmeric gains amid below normal supplies and active festive demand.

New crop supply has increased by over 25% in parts of Tamil Nadu, Telangana, and Andhra Pradesh

The Ministry of Agriculture first advance estimate for turmeric production in 2023-24 is estimated at 10.74 lakh tonnes

In Nizamabad, a major spot market, the price ended at 16323.05 Rupees gained by 2.02 percent.

Trading Levels

| Commodity | Expiry | Close | R2 | R1 | PP | S 1 | S2 |
|-----------|-----------|-----------|----------|----------|----------|------------|-----------|
| TURMERIC | 20-Jun-24 | 17,308.00 | 17914.00 | 17612.00 | 17006.00 | 16704.00 | 16098.00 |
| TURMERIC | 20-Aug-24 | 17,810.00 | 18142.00 | 17976.00 | 17802.00 | 17636.00 | 17462.00 |

Disclaimer: http://bit.ly/2ziDavw

Page No. 5

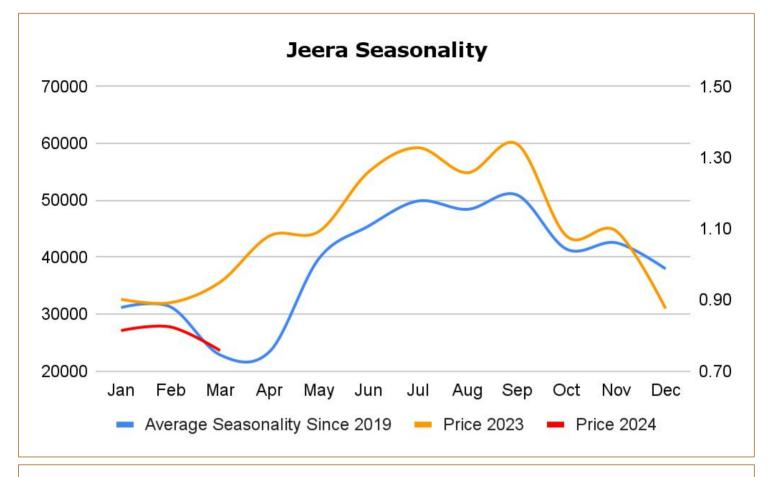














Disclaimer: http://bit.ly/2ziDavw

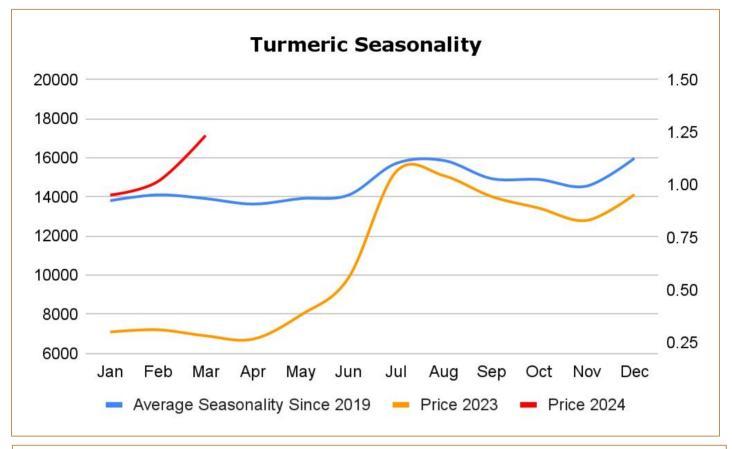
Page No. 6

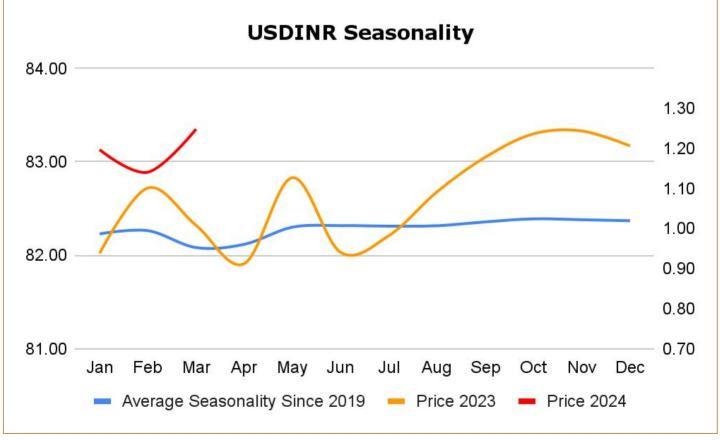












Disclaimer: http://bit.ly/2ziDavw















This Report is prepared and distributed by Kedia Stocks & Commodities Research Pvt Ltd. Our SEBI REGISTRATION NUMBER - INH000006156. for information purposes only. The recommendations, if any, made herein are expressions of views and/or opinions and should not be deemed or construed to be neither advice for the purpose of purchase or sale through KSCRPL nor any solicitation or offering of any investment /trading opportunity. These information/opinions/ views are not meant to serve as a professional investment guide for the readers. No action is solicited based upon the information provided herein. Recipients of this Report should rely on information/data arising out of their own investigations. Readers are advised to seek independent professional advice and arrive at an informed trading/investment decision before executing any trades or making any investments. This Report has been prepared on the basis of publicly available information, internally developed data and other sources believed by KSCRPL to be reliable. KSCRPL or its directors, employees, affiliates or representatives do not assume any responsibility for or warrant the accuracy, completeness, adequacy and reliability of such information/opinions/ views. While due care has been taken to ensure that the disclosures and opinions given are fair and reasonable, none of the directors, employees, affiliates or representatives of KSCRPL shall be liable for any direct, indirect, special, incidental, consequential, punitive or exemplary damages, including lost profits arising in any way whatsoever from the information/opinions/views contained in this Report. The possession, circulation and/or distribution of this Report may be restricted or regulated in certain jurisdictions by appropriate laws. No action has been or will be taken by KSCRPL in any jurisdiction (other than India), where any action for such purpose (s) is required. Accordingly, this Report shall not be possessed, circulated and/ or distributed in any such country or jurisdiction unless such action is in compliance with all applicable laws and regulations of such country or jurisdiction. KSCRPL requires such a recipient to inform himself about and to observe any restrictions at his own expense, without any liability to KSCRPL. Any dispute arising out of this Report shall be subject to the exclusive jurisdiction of the Courts in India.



KEDIA STOCKS & COMMODITIES RESEARCH PVT LTD

Mumbai, India

SEBI REGISTRATION NUMBER - INHO00006156

For more details, please contact: +91 93234 06035 / 96195 51022

Email: info@kediaadvisory.com